9360 SERIES DUAL OUTPUT ROTARY POSITION SENSOR

Introduction

The 9360 Series rotary sensor is a non-contacting Hall effect device with up to 360° of rotation and dual outputs. This rugged design is ideally suited for continuous rotation applications where reliability and durability are a priority. The sensor provides absolute position at power on and offers two completely isolated outputs. The packaging is similar to other BEI[®] devices and meets the severe durability requirements that are typical in off-highway and agriculture environments. This combination of magnet, sensor and sealed packaging offers excellent temperature stability and corrosion resistance. The sensor can be configured for Analog (voltage) or PWM output. These programmability features are configured at the factory and allow for greater flexibility in creating custom limited electrical angle outputs (i.e.±20° degrees for full scale) with short turnaround times. Fully sealed, (meeting and/or exceeding IP67 and IP69K standards) the 9360 is resistant to contamination and moisture. An integrally molded 6-pin Metri-Pack or Ampseal connector makes a sealed connection with industry standard mating connectors.



Features

• Fully programmable: The standard sensor provides 15°-360° electrical degrees. Multiple outputs with limited electrical angles up to 360° and temperature compensation are also available

Sensata

Technologies

- Compression molded Neodymium magnets: Provide excellent temperature stability and corrosion resistance
- Ratiometric analog output or PWM output: Reduced sensitivity to voltage changes
- Factory programming through connector: Allows for quick turnaround on custom electrical angles
- Sealed construction: IP66 / IP67, 6-pin I/O interface to Packard Electric Metri-Pack Pull-to-Seat 150.2 Series P/N 12162261 or P/N 12162260 connector; Ampseal 16 - 6 position, P/N 776433-1sealed receptacle housings 2-Row
- Temperature range: -40° to +125°C standard
- Operating life: 35M cycles; Over one million cycles at 1kg side load

SPECIFICATIONS

Mechanical

Range	0° to 360° with no stops/no spring,allowing for continuous rotations*
Spring/Rotor Return Direction Options	0° to 180° with spring return options 1 & 2; 0° to 360° with no spring option 3 (other, custom limited angles ranges available)
Mounting	2 x 4.5mm Ø on 32mm centers
Shaft	6mm Ø with 4.6mm flat
Termination	Metri-Pack or Ampseal
Housing	Glass filled PBT (Polybutylene terephthalate)
Life	35 M cycles; 1 M cycles w/1kg side load
Frequency Response	1 kHz minimum
Rotational Torque	0.025 - 0.110 N-m
Weight	35 grams (approx.)

Electrical

Active Electrical Angle	15° to 360° in 15° increments (no spring option). 15° to 165° in 15° increments (spring option)
Input Voltage	5.0 V±0.25V DC
Overvoltage Protection	20V
Reverse Polarity Protection	Yes
Short Circuit Protection	10VDC
Output Signal	5% to 95% Analog Ratiometric/PWM*
Resolution	12 Bit
Accuracy	$\pm 0.6\%$ of full scale at room temperature $\pm 0.9\%$ of full scale over operating temperature range
EMC	100 V/m (14 kHz-1 GHz range)
ESD	8kV
Input current	18mA maximum per output 36mA maximum total (both channels)

Environmental

IP67 and IP69K per DIN 40050-9
10G peak, 20 - 2,000 Hz
95% RH @ 40° C
Salt water, cola, motor oil, ethylene glycol, paint, diesel fuel
Yes
-40°C to +125°C
-40°C to +125°C
50Gs, half-sine pulse, 5 msec duration

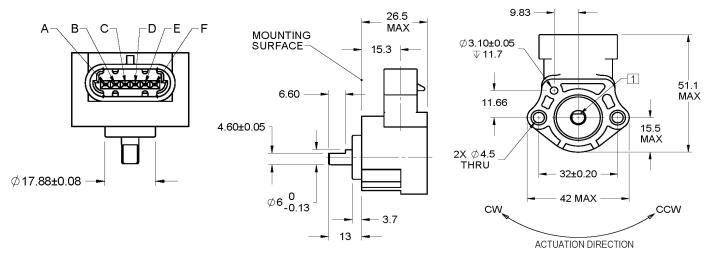
*Different outputs and mechanical range(s) available



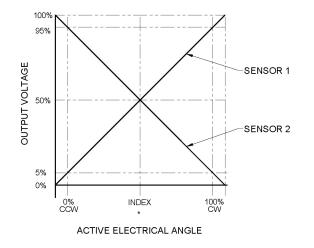
DIMENSIONS

TOLERANCES, UNLESS OTHERWISE NOTED: x.x= +/- 0.3 x.xx= +/- 0.13 All dimensions are in millimeters [inches]

MetriPack connector (9360 Option)



Output Examples

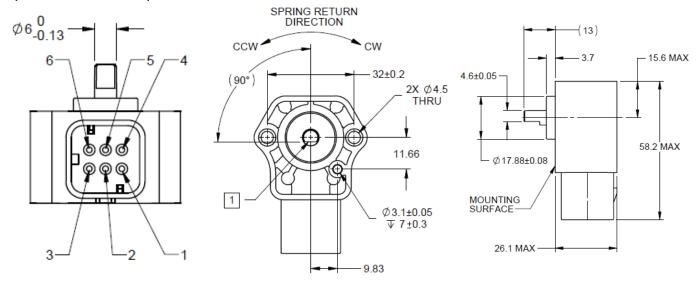


Connector Pin Outputs

	METRI	PACK	AMPSEAL		
	SENSOR 1	SENSOR 2	SENSOR 1	SENSOR 2	
Vs	F	В	F	С	
OUTPUT	С	D	E	В	
GROUND	E	А	D	А	

1 SHAFT FLAT IS SHOWN WITH SENSOR AT 50%±3% VOLTAGE (INDEX)

Ampseal connector (Option 9360A)





	-	-		
Family				
9360				
Termination				
Blank: Metri-Pack A : Ampseal 16 - 6 position				
Standard Electrical Angles				
030 = +/- 15; 060 = +/-30; 090= +/- 45 etc. up to 360 = +/- 180 NOTE: Other angles available, consult factory				
Spring/Rotor Return Direction				
1: Counter Clockwise Spring Return 2: Clockwise Spring Return 3: No Spring, Continuous Rotation *Spring return: available for active electrical angles				

15° to 165° only

Sensata Technologies, Inc. ("Sensata") data sheets are solely intended to assist designers ("Buyers") who are developing systems that incorporate Sensata products (also referred to herein as "components"). Buyer understands and agrees that Buyer remains responsible for using its independent analysis, evaluation and judgment in designing Buyer's systems and products. Sensata data sheets have been created using standard laboratory conditions and engineering practices. Sensata has not conducted any testing other than that specifically described in the published documentation for a particular data sheet. Sensata may make corrections, enhancements, improvements and other changes to its data sheets or components without notice.

Buyers are authorized to use Sensata data sheets with the Sensata component(s) identified in each particular data sheet. HOWEVER, NO OTHER LICENSE, EXPRESS OR IMPLIED, BY ESTOPPEL OR OTHERWISE TO ANY OTHER SENSATA INTELLECTUAL PROPERTY RIGHT, AND NO LICENSE TO ANY THIRD PARTY TECHNOLOGY OR INTELLECTUAL PROPERTY RIGHT, IS GRANTED HEREIN. SENSATA DATA SHEETS ARE PROVIDED "AS IS". SENSATA MAKES NO WARRANTIES OR REPRESENTATIONS WITH REGARD TO THE DATA SHEETS, EXPRESS, IMPLIED OR STATUTORY, INCLUDING ACCURACY OR COMPLETENESS. SENSATA DATA SHEETS ANY WARRANTY OF TITLE AND ANY IMPLIED WARRANTIES OF MERCHANTABILITY, FITNESS FOR A PARTICULAR PURPOSE, QUIET ENJOYMENT, OUIET POSSESSION, AND NON-INFRINGEMENT OF ANY THIRD PARTY INTELLECTUAL PROPERTY RIGHTS WITH REGARD TO SENSATA DATA SHEETS OR USE

All products are sold subject to Sensata's terms and conditions of sale supplied at www.sensata.com SENSATA ASSUMES NO LIABILITY FOR APPLICATIONS ASSISTANCE OR THE DESIGN OF BUYERS' PRODUCTS. BUYER ACKNOWLEDGES AND AGREES THAT IT IS SOLELY RESPONSIBLE FOR COMPLIANCE WITH ALL LEGAL, REGULATORY AND SAFETY-RELATED REQUIREMENTS CONCERNING ITS PRODUCTS, AND ANY USE OF SENSATA COMPONENTS IN ITS APPLICATIONS, NOTWITHSTANDING ANY APPLICATIONS-RELATED INFORMATION OR SUPPORT THAT MAY BE PROVIDED BY SENSATA.

Mailing Address: Sensata Technologies, Inc., 529 Pleasant Street, Attleboro, MA 02703, USA.

CONTACT US

+11 (800) 350 2727 sensors@sensata.com **Europe, Middle East & Africa** +33 (3) 88 20 8080 position-info.eu@sensata.com **Asia Pacific** sales.isasia@list.sensata.com China +86 (21) 2306 1500 Japan +81 (45) 277 7117 Korea +82 (31) 601 2004 India +91 (80) 67920890 **Rest of Asia** +886 (2) 27602006 ext 2808